



Title of Submitting Paper

Overcoming seed dormancy in the Mazri Palm; a sustainable way for its production at business scale

Abdullah Abdullah

abdullahkhan@bs.qau.edu.pk

Department of Plant Sciences, Quaid-i-Azam University, Islamabad 45320, Pakistan

Shujaul Mulk Khan*

shuja60@gmail.com

Department of Plant Sciences, Quaid-i-Azam University, Islamabad 45320, Pakistan

² Pakistan Academy of Sciences, Islamabad 45320, Pakistan

Sara Shehzadi

sarashehzadi722@gmail.com

Department of Plant Sciences, Quaid-i-Azam University, Islamabad 45320, Pakistan

Yaseen Khan

ykhan@bs.qau.edu.pk

Department of Plant Sciences, Quaid-i-Azam University, Islamabad 45320, Pakistan

Shahab Ali

shahabali861@gmail.com

Department of Plant Sciences, Quaid-i-Azam University, Islamabad 45320, Pakistan

Majid Iqbal

majidiqbal945@yahoo.com

Department of Plant Sciences, Quaid-i-Azam University, Islamabad 45320, Pakistan

Shakil Ahmad Zeb

shakilahmadzeb@gmail.com

Department of Plant Sciences, Quaid-i-Azam University, Islamabad 45320, Pakistan

Zahoor Ul Haq

zahoornaturalist@gmail.com

Department of Plant Sciences, Quaid-i-Azam University, Islamabad 45320, Pakistan





ABSTRACT

Introduction

Mazri Palm {(*Nannorrhops ritchieana* (Griff) Aitch.)} is an economic plant species distributed in Pakistan, Afghanistan, Iran and Saudi Arabia. More than 30 products are prepared from its leaves. Seed dormancy for long period is one of the core hurdles in its larger-scale propagation and production.

Materials and Methods

In the current study, we aimed to overcome seed dormancy in Mazri palm via chemical scarification methods. Experimental trials were carried out in the glasshouse of the Botanical Garden, Quaid-i-Azam University Islamabad, Pakistan. We immersed Mazri seeds in 5%, 10% and 15% concentrated sulfuric and nitric acid solutions for 6, 12,18 and 24 hours to break down the exocarp of Mazri seeds. Ten replicates were taken for each treatment using a Completely Randomized Block Design. Germination data were recorded daily.

Results

Seeds treated with 10% sulfuric and 5% Nitric acid for 12 and 18 hours, individually, showed a significant increase in germination. Seeds treated with 15% H2SO4 and HNO3 reported the lowest rate of germination of 30 & 40 % respectively. This means that an increase in acid concentration probably destroys seed embryos that's why very few seeds germinated. We have also observed a direct increase in germination percentage with an increase in temperature and moisture contents.

Conclusion

Based on our experimentations and observations we elucidate that the species has morphophysiological dormancy that can be overcome through chemical scarification techniques followed by suitable environmental conditions to meet our aim of conservation and propagation.

Keywords: germination, morphophysiological dormancy, Sulfuric acid, Nitric acid, embryo

1. INTRODUCTION

Nannorrhops ritchieana is a shrubby palm that is native to Pakistan, Afghanistan, Iran, Oman and Saudi Arabia [1]. In southern Europe and southern and subtropical parts of America, it is grown as ornamental [2]. Usually, the height of this species ranges from 3-5meters. The leaves and stems of this species are an incredible source of mats, baskets, house roofing and many other handicrafts [3;4]. Leaves alone are used to construct and weave ropes, trays, brooms, hats. sandals, storage boxes for grains, prayer mats, baskets [5-6], seeds are used for rosaries [7] and the fruits are an edible

and rich source of nutrients. The species is considered an important source of livelihood and income in the region [4].

Road construction and rapid spread in the population are the major threats that collapse its population. The species' longlife cycle is another challenge for its conservation and propagation. It takes around 3-4 years to produce first leaves, second, the individuals take 7-12 years to reach the juvenile stage. The plant takes 23-40 years to reach the reproductive stage and start fruits. Wild populations were mostly represented by older plants whereas juvenile and seedling were very less in number. It shows that in the





coming future it will be very challenging for juveniles and seedlings to cover the gap of old individuals [8].

Seed dormancy is another challenge that collapses and restricts its population from propagation. Palm flora usually exhibits a unique germination process, seed structure and seedling morphology [9] make exploring their germination challenging and interesting [10]. In addition, most palm species depend on sexual propagation and are represented by slow and irregular types of germination [11].

According to Baskin and Baskin [12] palm species have morphophysiological (underdeveloped embryo, hard seed coat and take a long time to germinate) or morphological dormancy (ones that do not have morphophysiological dormancy). The objective of this study is to assess the impact of the application of superacids such as Sulfuric acid (H2SO4) and Nitric Acids (HNO3) on Mazri Palm Seed germination.

2. Materials and Methods

2.1 Seed collection

Nannorrhops ritchieana (Mazri Palm) fruits were collected from wild individuals in Dera Ismail Khan (Fig.1) Fruits were taken to the ecology and conservation Lab Quaid-i-Azam university and stored at room temperature for 25 days. After 25 days the exocarp was removed carefully without triggering harm, so as not to impede seed germination vigor and potential [13] and stored in polythene bags.



Fig.1. An old Mazri Palm from which fruits were collected

2.2 Acid scarification

The germination of Mazri seeds as affected via immersing at different concentrations of HNO3 and H2SO4 (5%, 10% and 15%) and durations (6,12,18,24 hours) were assessed. Each treatment comprised of placing 10 seeds replicates in 50ml flasks with 10ml of HNO3 and H2SO4 solutions. After immersion acid solutions were removed with a syringe and seeds were washed out with tap water. After washing seeds were spread on Whatman filter paper to dry them.

2.3 Experimental Design

Experimental trials were carried out in the glasshouse of the Botanical Garden, Quaid-i-Azam University Islamabad, Pakistan in 2018 (March to October). Ten replicates were taken for each treatment using a Completely Randomized Block Design. Seeds were then grown in plastic bags with a size of 3x6 inches (Fig.4) All pots were irrigated at regular intervals of 2 days and properly maintained.

The observation of germination data was recorded after 40 days on daily basis. Estimation of percentage germination was done following [14].

$$\%$$
 Germination = $\frac{No.of Seeds Germinated}{Total Seeds Incubated} x100$

The germination data were statistically assessed via Microsoft excel.

3. Results and Discussion

3.1 Scarification with Sulfuric acid

treatments with Pre-sowing various concentrations of Nitric acid and Sulfuric acid for different time intervals affect Mazri Palm seed germination. In the case of Sulfuric acid highest number of seeds were germinated in 10% solution immersed for 12 hours. On the other hand, the lowest germination percentage (40%) was observed in control, and seeds were treated with 15% Sulfuric acid





concentration for 12, 18 and 24 hours as shown in Figure (Fig.2).

All these treatments significantly vary from each other. The germination percentage increased up to 10% sulfuric acid concentration and 12 hours immersion time but as concentration increased up to 15% а significant decrease was observed in seed gemination irrespective of immersion time (Fig.2). Results of the current study are in close coherence to the results of [15-18]. These results indicate that the seed coat of Mazri seed creating the problem of impermeability to oxygen and water which delay its germination. This increase acid means that an in concentration probably destroys seed embryos that's why very few seeds germinated in 15% Sulfuric acid concentration.

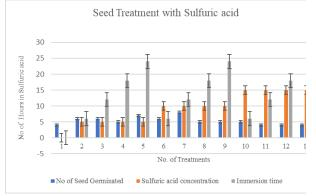
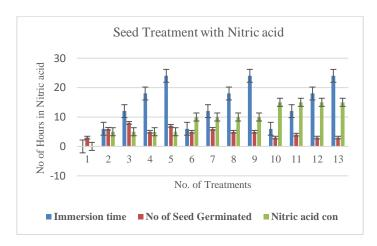


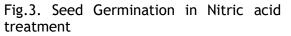
Fig.2. Seed Germination in Sulfuric acid treatment

3.2 Scarification with Nitric acid

Nitric acids are known to assist in dormancy mitigation by breaking the seed coat. Mazri Palm seed germination was significantly affected with various concentrations of Nitric acid. The highest number of seeds (80%) were germinated in 5% nitric acid treatment for 18 hours (Fig. 3). The lowest germination (30%) was observed in control followed by seeds treated with 15% nitric acids for different times intervals (Fig.3). The germination percentage increased on 5% concentration and 18 hours immersion time but as concentration increased up to 10 and 15% a significant decrease was

observed in seed gemination irrespective of immersion time.





As we mentioned in the case of the sulfuric acid hard seed coat of Mazri creating seed dormancy problem due to impermeability to oxygen and water which delay its germination [19;20] According to Yang et al [21], seed germination could be accelerated via mechanical scarification. Using chemicals for scarification purposes significantly germination. increases the rate of Sometimes, scarification leads to inconsistent results [22-23]



Fig.4. Seed germination in the Glasshouse Botanical Garden Quaid I Azam University

2. CONCLUSION

Our current research indicates that Mazri Palm is an important economic species





facing a lot of problems in which the slow and low rate of seed germination is the prominent one. In order to know the complex puzzle of seed germination in Mazri Palm. We must try to solve this problem and identify suitable and nonlaborious methods for seed dormancy alleviation in this economic palm. Our research identified a solution and hence elucidate species that the has morphophysiological dormancy that can be overcome through chemical scarification techniques followed by suitable environmental conditions to meet our aim of conservation and propagation.

1. REFERENCES

[1] Abdullah, Z. U. Haq and S.M. Khan. The indispensable bond between Mazri Palm (Nannorrhops ritchiana) and the Indian Porcupine (Hystrix indica) leads them towards extinction!. Biodiversity and Conservation, 28(12), 3387-3388, 2019.

[2] A. Mahmood, M. Sharif, Q. U. Ahmad, R. Mahmood, S. Riaz and M. Zafar. Phytochemical analysis and comprehensive evaluation of antimicrobial activity of Nannorhops ritchiana leaves (Mazari palm). World Journal of Pharmacy and Pharmaceutical Sciences, 6(6), 173-189,2017.

[3] S. M. Goodman, A. Ghafoor. The ethnobotany of southern Balochistan, Pakistan, with particular reference to medicinal plants. Chicago: Field Museum of Natural History; 1992.

[4] Abdullah, S.M. Khan, A. Pieroni, Z. U. Haq and Z. Ahmad. Mazri (Nannorrhops ritchiana (Griff) Aitch.): a remarkable source of manufacturing traditional handicrafts, goods and utensils in Pakistan. Journal of ethnobiology and ethnomedicine, 16(1), 1-13,2020.

[5] A. Latif, S. Begum, M. Adnan, K. Hussian and M. Waseem, Challenges Faced to Mazri Palm (Nannorhops ritchieana): A Case Study of Jhandey, District Mardan-Pakistan. Ethnobotanical Leaflets, (1), 10, 2004.

[6] S. K. Marwat, F. U. Rehman, K. Usman, A. Z. Khakwani, S. Ghulam, N. Anwar and M. Sadiq. Medicoethnobotanical studies of edible wild fruit plants species from the flora of north-western Pakistan (D.I. Khan district). Journal of Medicinal Plants Research. 5:3679-86, 2011.

[7] A.Q. Panhawar, H. I. Abro. Ethnobotanical studies of Mahal Kohistan (Khirthar National Park). Pakistan Journal of Botany, 39:2301-15,2007.

Abdullah. [8] Ecological assessment conservation status and restoration strategies for Nannorrhops ritchiana (Griff.) Aitch. in the Agency of Bajaur FATA Pakistan. MPhil Dissertation, Department of Plant Sciences, QAU, Islamabad, Pakistan (2007).

[9] M. J. Medeiros, M. T. Oliveira, L. Willadino and M. G. Santos. Overcoming seed dormancy using gibberellic acid and the performance of young Syagrus coronata plants under severe drought stress and recovery. Plant Physiology and Biochemistry, 97, 278-286, 2015.

[10] H. C. Mazzottini-dos-Santos, L. M. Ribeiro and D.M.T. Oliveira. Structural changes in the micropylar region and overcoming dormancy in Cerrado palms seeds. Trees, 32(5), 1415-1428. 2018.

[11] H. Lorenzi, H. D. Souza, J. D. M. Costa, L.D. Cerqueira and E. Ferreira. Palmeiras brasileiras e exóticas cultivadas,2004.

[12] J. M. Baskin and C. C. Baskin. What kind of seed dormancy might palms have?. Seed Science Research, 24(1), 17-22, 2014.

[13] L. C. Barreto, Q. S. Garcia, M. Morales, M. Müller and S. Munné-Bosch. Vitamin E and defense-related





phytohormones are reliable markers of embryo growth in macaw palm fruits exposed to various storage conditions. Plant Cell, Tissue and Organ Culture (PCTOC), 118(2), 203-213, 2014.

[14] N. Y. Fondom, C. E. Etta and A. M. Mih. Breaking seed dormancy: revisiting heat-treatment duration on germination and subsequent seedling growth of oil palm (Elaeis guineensis Jacq.) progenies. Journal of Agricultural Science, (1), 51-58.2010.

[15] H. Herron and J. Clemens. Seed dormancy and germination in Melicytus ramiflorus (violaceae). New Zealand Journal of Botany. 39:245-249. 2001.

[16] H. Noorafkan and M. Khoshkhui. Investigations on sexual propagation of golden rain

(Koelreuteria paniculata laxm.) and chinese rain (k. elegans seem.) trees. Journal of Horticultural Science and Technology, 6 (2): 98-89.2005.

[17] M. Babashpour and R. Sharifivash. Effect of acid scarification and hot water on seed germination of honey locust (Gleditschia triacanthos). Proceedings of the Fifth National Conference on New Ideas in agriculture. 27-28 Bahman Months, Islamic Azad University (Isfahan), 2010.

[18] S. Chandra Joshi, S.C. Pant. Effect of
H2SO4 on Seed Germination and Viability
of Canna indica L. a Medicinal Plant.
Journal of American Science. 6(6): 23-26,
2010.

[19] Z. U. Haq, A. Rashid, S.M. Khan. Khan, A. Razzaq, R. A. Al-Yahyai, A. Rehman. In vitro and in vivo propagation of Monotheca buxifolia (Falc.) A. DC. An economical medicinal plant. Acta Ecologica Sinica, 39(6), 425-430. 2019.

[20] S. M. Khan and H. Ahmad. Effect of pre-sowing treatments on seed germination in Quercus glauca Thunb., collected from different sampling sites of the Himalayan region of Pakistan. International Journal of Biosciences (IJB), 6(11), 42-48. 2015.

[21] C. W. Yang, H. H. Xu, L. L. Wang. Comparative effects of salt-stress and alkali-stress on the growth, photosynthesis, solute accumulation, and ion balance of barley plants. Photosynthetica **47**, 79-86 (2009).

[22] F. Sharif-Zadeh and A. J. Murdoch. The effects of temperature and moisture on after-ripening of Cenchrus ciliaris seeds. Journal of arid environments, 49(4), 823-831. (2001).

[23] V.E. Emongor, T. Mathowa and S. Kabelo. The Effect of Hot Water, Sulphuric Acid, Nitric Acid, Gibberellic Acid and Ethephon on the Germination of Corchorus (Corchorus tridens) Seed. Journal of Agronomy, 3: 196-200.2004.